BLADE SQUARE

LED Facade Light



Applications: Building perimeters, bars & shopping malls, corporate offices building facades & entrances architectural

PERFORMANCE SUMMARY

The Blade Square Outdoor LED Facade Fitting is specifically conceived to illuminate facades and highlight architectural elements.

It's compact and minimal profile is designed to place emphasis on the building and not the fitting itself. Blade is fully customisable and comes in a exhaustive range of lamp colours and control options

Features

- Durable extruded heavy duty die cast aluminium housing
- Tempered glass lens
- Surface finished with a proprietary Akzo Nobel treatment, withstanding harsh weather conditions without cracking or peeling
- Available in narrow, medium beam and wide beam distribution options for precise optical control
- 20° angled adjustable mounting bracket
- Different body sizes for building, facade or general perimeter illumination applications
- Dimmable

Specification

Volts: 100-277VAC or 24VDC PF: >0.9 Average Rated Life: 50,000hrs **Environment Location: IP65** CRI: >80 Ambient temp: -4°F to 113°F

PRODUCT CODE

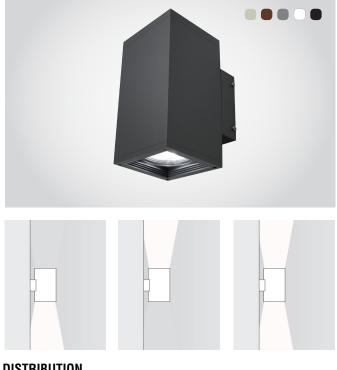
Example Blade Square 120V cat. 1.S.C04-1.15.3.80.B.M

Model No	Distribution	Body Size	Wattage (W)	Beam Angle	CCT (°K)	Ra	Housing Color	Accessories
Blade Square 120V	1 - Up or Down	S ¹ - Small	C04.1 - 4W x1/420lm x1 C11.1 - 11W x1/1155lm x1	25 - 25° 4 38 - 38° 5	3 - 3000 4 - 4000	80 - RA80	RAL9011 W - White	T - 15° tilt M - Marine resistance DIM - 0-10V
Blade Square 24V NOTES			C15.1 - 15W x1/1575lm x1					
		M - Medium	C11.1 - 11W x1/1155lm x1 C15.1 - 15W x1/1575lm x1 C20.1 - 20W x1/2100lm x1 C30.1 - 30W x1/3150lm x1				G - Gray RAL7012 M - Mineral Bronze S - Silver	dimming 0 - None
		L - Large	C20.1 - 20W x1/2100lm x1 C30.1 - 30W x1/3150lm x1 C40.1 - 40W x1/4200lm x1				RAL9006	

10-10V dimming not available for small size



100 Duffy Ave, Hicksville NY 11801 . Phone: 917.563.7078 . www.sunledind.com © 2023 Sunled Industries LLC. All Rights Reserved



DISTRIBUTION



2 Up and Down

BLADE SQUARE

LED Facade Light

PRODUCT CODE

Example Blade Square 120V cat. 2.M.C15-2.25.3.80.B.M

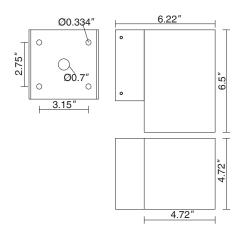
Model No	Distribution	Body Size	Wattage (W)	Beam Angle	CCT (°K)	Ra	Housing Color	Accessories
Blade Square	2 - Up & Down	S ¹ - Small	C04-2 - 4W x2/420lm x2	15 - 15°	3 - 3000		RAL9011 M - M W - White resist	T - 20° tilt
120V			C11.2 - 11W x2/1155lm x2	25 - 25°	4 - 4000 5 - 5000			III - Marine ite resistance I6 DIM - 0-10V y dimming I2 SDIM - Separate heral Up/Down Dim 0 - None er
Blade Square 24V			C15.2 - 15W x2/1575lm x2	38 - 38° 5 - 500 45 - 45° 60 - 60° x°/x° Separate Up/Down Beam				
		M - Medium	C11.2 - 11W x2/1155lm x2 C15.2 - 15W x2/1575lm x2 C20.2 - 20W x2/2100lm x2 C30.2 - 30W x2/3150lm x2		eam		RAL9016 G - Gray RAL7012 M - Mineral Bronze S - Silver	
		L - Large	C20.2 - 20W x2/2100lm x2 C30.2 - 30W x2/3150lm x2 C40.2 - 40W x2/4200lm x2				RAL9006	

NOTES

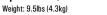
¹0-10V dimming not available for small size

DIMENSIONS

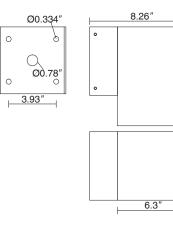
Up or Down/Small Body Weight: 5.5lbs (2.5kg)



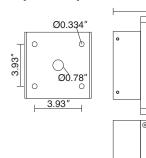
Up or Down/Medium Body




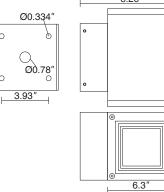
3.93



Up and Down/Medium Body Weight: 11.9lbs (5.4kg)







Up or Down/Large Body

Weight: 17.6lbs (8.0kg)

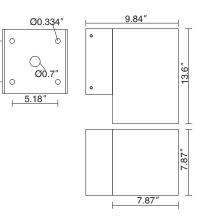
5.18"

8.85

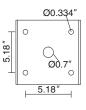
6.3"

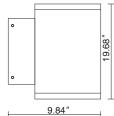
έ

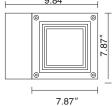
б. З



Up and Down/Large Body . Weight: 25.4lbs (11.5kg)







Up and Down/Small Body

Weight: 7.7lbs (3.5kg)







100 Duffy Ave, Hicksville NY 11801 . Phone: 917.563.7078 . www.sunledind.com © 2023 Sunled Industries LLC. All Rights Reserved