



#### **FEATURES**

- Integral receptacle base as standard compatible with plug and play sensors
- Modern narrow profile design compliments confined surroundings
- Flat PMMA vandal resistant lens eliminates glare while maintaining efficiency with over 90% transmittance rate
- Watt and CCT selectable
- Surface or pendant mount
- Die-cast aluminum housing with die-cast backbox including four conduit entry points and knockout pattern for junction box or direct wall mounting.
- Hinged door for easy re assembly
- Wide beam angle of 150°

### **SPECIFICATION**

Volts: 120-277VAC

Average Rated Life: L70 @ 50,000hrs

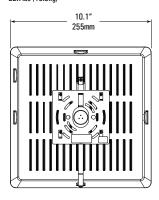
Dimming: 0-10V Beam Angle: 150° **CRI:** >85

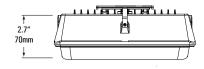
CCT: 3000/4000/5000K Color: Dark Bronze

Ambient temp: -4°F to 104°F

## **DIMENSIONS**

Weight (May vary with accessories) 22.7lbs (10.3kg)





## **ORDERING CODE**

# LED CANOPY LIGHT

QS-AMR	80 345	U		С	DB
--------	--------	---	--	---	----

QS-AMR	Quickship Series		
	QS-AMR	Quickship AMR	
80	Output		
	80	40/60/80W	
		5200/7800/10400Lm	
345	LED CCT		
	345	3000/4000/5000K	
U	Voltage		
	U	Universal 120V – 277V	
	Accessories		
	MS	Plug and Play Motion Sensor	
	0	None	
С	Mounting		
	С	Ceiling	
DB	Finish		
	DB	Dark Bronze	



Application: Parking structures, storage areas, shopping malls, walkways, entryways, low roof security and much more













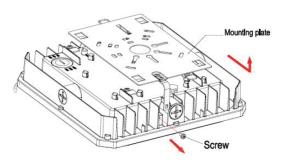




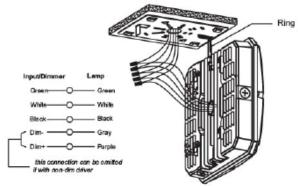
QS-AMR 80 345 C DB

# **INSTALLATION INSTRUCTIONS**

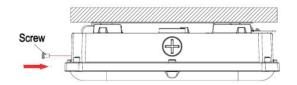
1. Loosen the screw to take off the mounting plate from the lamps



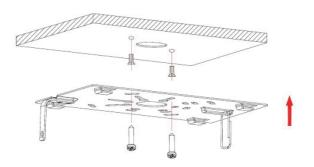
3. Hang the lamp on the ring so as to connect wires with terminal caps



4. Secure the screws, installation completed



2. Screw the mounting plate to the ceiling



4. Hook up lamp on mounting plate

