Recessed Wall Light











Applications: Pathways and building perimeter, entrances, architectural, urban environments, bars and restaurants

PERFORMANCE SUMMARY

The Shutter Series is a family of recessed wall luminaires with a shielded glare free louver tailored for illumination of stairways, walls, entrances, corridors and footpaths.

Using a boxed installation housing makes installation guick and easy, simply integrating into any construction project or for streamlining the maintenance process

Features

- Durable extruded die cast aluminium housing
- Glare eliminating louver faceplate design
- Surface finished with a proprietary Akzo Nobel treatment. withstanding harsh weather conditions without cracking or peeling
- 90° diffuse or asymmetric distribution with louver faceplate
- Transperant PC diffuse lens with composite installation housing
- Available in marine ambient corrosion resistant option for installation in seaside areas
- Dimmable


Specification

Volts: AC100-277V PF: > 0.95

Average Rated Life: 90,000hrs

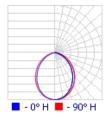
CRI: RA80/90

Environment Location: IP65 Ambient temp: -20°C to 45°C



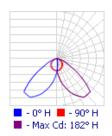
PHOTOMETRICS Diffuser





Louver





LENS







Diffuser

PRODUCT CODE

Example Shutter cat. C6.D.3.80.B.DIM

Model No	Wattage	Cover	Color Temperature (K)	CRI	Housing Color	Accessories
Shutter	C6 - 6W/7"	D - Diffuse Lens	3 - 3000	80 - RA80 B - Black 90 - RA90 (RAL9011) W - White (RAL9016) G - Gray (RAL7012)	DIM - 0-10V	
	C7 - 7W/9"	L - Louver	4 - 4000		,	dimming
	C8 - 8W/10"		6 - 6000			M - Marine grade
	C10 - 10W/12"				(RAL9016)	corrosion resistance
	C20 - 20W/12"				•	0 - None
					Z - Mineral Bronze	
					S - Silver (RAL9006)	

SHUTTER

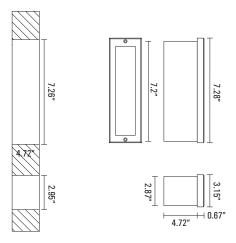
Recessed Wall Light

DELIVERED LUMENS

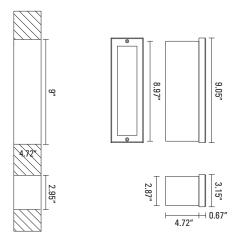
Wattage	Lumens (Diffuse)	Lumens (Louver)
6	570	92
7	665	84
8	760	96
10	950	116
20	1,900	232

DIMENSIONS

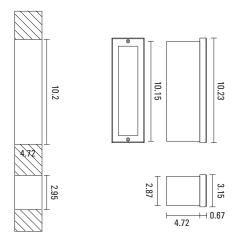
C6/7"



C7/9"



C8/10"



C10-20/12"

